

EZYMOUNTMOUNTING SOLUTIONS

2024





CANOHM

Established in 1963, **Canohm** is an importer and distributor of consumer electronics, ergonomic furniture and custom integration solutions. We pride ourselves on sourcing and distributing a wide range of premium home entertainment products including A/V mounting solutions, analogue and digital radios, and peripherals from around the world. Canohm is the sole appointed Australian distributor for Vogel's (The Netherlands), Sangean (Taiwan), Minix (Hong Kong), Amina, Future Automation & Tyba Home (England) and Marmitek (Netherlands) in addition to our home brands, Ergovida and EZYmount (Australia/China).

To support the brands and products we represent, we offer our customers and end-users the highest possible levels of technical support, product guidance, and after-sales service second to none in this industry. Our trained team of experts go out of their way to ensure the best possible customer experience. We have a nationwide team of sales representatives and are proud to support our customers across Australia.

Canohm pursues the highest levels of professionalism at all times and in all areas of the business. Canohm's products comply with all Government and Regulatory standards.

Discover the Canohm difference. Great products and even better people.



EZYmount

The **Ezymount** range consists of TV mounts, projector ceiling mounts as well as home appliance solutions. Our TV mounting range includes a wide variety of solutions that include: tilting, fixed and fully adjustable options. Ezymount projector products are designed to mount projectors to the ceiling and offer ultimate flexibility, including a wide scope of installation adaptations such as rotation, tilting and mounting range.

Most recently, we launched Ezymount Home which includes solutions for home appliance products such as vacuum accessories and remote-control holders. EZYmount is designed to fit popular flat panel screens and is suitable for use in schools, universities, hospitals, medical centres, offices and residential homes.

A unique EZYmount feature is the ease of installation using the supplied hardware, without the need for special tools. EZYmount Red is a superior range of mounting products featuring premium design and quality components all covered by a 10-year warranty. EZYmount Blue mounting products feature high-quality design and sturdy components which are covered by a 5-year warranty.

When it comes to using your AV equipment, we increasingly need solutions beyond just mounting TVs on walls, so we now offer tabletop TV mounts, beautifully designed floor stands, soundbar mounts and some handy accessories.





Upgrade your Audio and Video viewing experience with quality **EZYmount** Residential Mounting Solutions.

CONTENTS





- 5 FULL MOTION TV WALL MOUNTS
- 9 TILTING TV WALL MOUNTS
- 11 FLAT TV WALL MOUNTS
- 15 SLIDING AV STORAGE PANEL
- 17 EASEL STUDIO TV FLOOR STAND
- 19 TELESCOPIC TV AND PROJECT MOUNTS
- 20 TABLETOP STAND
- 21 SOUNDBAR MOUNT
- 23 ACCESSORIES



Ezymount Blue

- 25 FULL MOTION TV WALL MOUNTS
- 27 TILTING TV WALL MOUNTS
- 29 FLAT TV WALL MOUNTS



Ezymount Home

31 VACUUM CLEANER FLOOR STANDS





FULL MOTION TV WALL MOUNTS

Make TV viewing more flexible with full motion TV wall mounts. Features include tilt, pivot and swivel adjustments that allow flat panel TVs to be positioned at preferred viewing angles.



VLM-6800B





COLOUR	Black
WEIGHT CAPACITY	70kg
SCREEN SIZES	109cm (43") to 254cm (100")
TILT RANGE	-2° to +15° (Tilt range can be affected by larger screen sizes)
MOUNTING SCREW HOLE PATTERN	VESA: 300x200, 300x300, 400x200, 400x300, 400x400, 600x400, 800x600, 800x400mm compliant
DISTANCE OF TV FROM WALL	70 to 800mm



VFP-4850B



FEATURES

SPRING ASSISTED FIREPLACE MANTEL TV MOUNT.

Intended to be mounted above the fireplace mantel, the VFP-4850B has all the features you need to take advantage of the space above your fireplace. When not in a viewing position the heavy-duty steel constructed mount provides a solid hold for even the large TV's up to 70". Grab the handle and pull your mounted TV to view your favorite shows from nearly every possible viewing angle.

SPECIFICATIONS

COLOUR	Black
WEIGHT CAPACITY	13~33kg
SCREEN SIZES	109cm (43") to 178cm (70")
TILT RANGE	+3° to +9° (Tilt range can be affected by larger screen sizes)
MOUNTING SCREW HOLE PATTERN	VESA: 200x200,300x200, 400x200,
	300x300,400x300,400x400,
	600x400mm compliant
DISTANCE OF TV FROM WALL	160 to 587mm

VLM-5500B



FEATURES

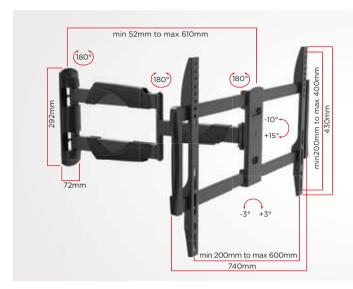
FULL MOTION WITH LATERAL ADJUSTMENT ALONG WALL PLATE.

Swivels up to 120° and Tilts -5° to +10°. Fully adjustable so you can angle your TV to suit your viewing position. The wall plate will span 600mm studs for secure installation. Ensure the perfect installation with your TV always level with the helpful -3° to +3° level adjustment.

COLOUR	Black
WEIGHT CAPACITY	60kg
SCREEN SIZES	94cm (37") to 203cm (80")
TILT RANGE	-5° to +10° (Tilt range can be affected by larger screen sizes)
MOUNTING SCREW HOLE PATTERN	VESA: 200x100, 200x200, 300x200, 400x200, 300x300, 400x300, 400x400, 600x400mm compliant
DISTANCE OF TV FROM WALL	63 to 536mm



VLM-4600B



FEATURES

FULL MOTION ADJUSTMENT WITH ULTIMATE FLEXIBILITY.

Swivels up to 180° and Tilts -10° to +15°. Fully adjustable so you can angle your TV to suit your viewing position. Ideal for mounting your TV in a corner or high on a wall. Ensure the perfect installation with your TV always level with the helpful -3° to +3° level adjustment.

SPECIFICATIONS

COLOUR	Black
WEIGHT CAPACITY	35kg
SCREEN SIZES	94cm (37") to 178cm (70")
TILT RANGE	-10° to +15°
	(Tilt range can be affected
	by larger screen sizes)
MOUNTING SCREW HOLE PATTERN	VESA: 200x200, 300x200, 300x300,
	400x200, 400x400, 600x400mm
	compliant
DISTANCE OF TV FROM WALL	52 - 610mm

VLM-3400B



FEATURES

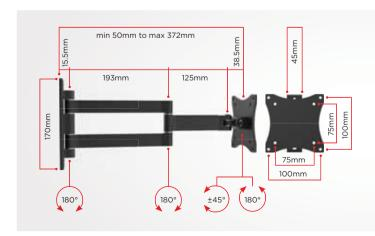
FULL MOTION ADJUSTMENT

Swivels up to 180° and Tilts -5° to +8°. Fully adjustable so you can angle your TV to suit your viewing position. Ideal for mounting your TV in a corner or high on a wall. Ensure the perfect installation with your TV always level with the helpful -5° to +5° level adjustment.

SPECIFICATIONS

COLOUR	Black
WEIGHT CAPACITY	35kg
SCREEN SIZES	58cm (23") to 140cm (55")
TILT RANGE	-5° to +8° (Tilt range can be affected by larger screen sizes)
MOUNTING SCREW HOLE PATTERN	VESA: 100x100, 100x150, 200x100, 200x200, 300x200, 400x200, 300x300, 400x300, 400x400mm compliant
DISTANCE OF TV FROM WALL	58 - 614mm

VLC-303B



FEATURES

STRONG AND APPEALING WITH 200 X 100MM VESA.

COLOUR	Black
WEIGHT CAPACITY	15kg
SCREEN SIZES	26cm (10") to 66cm (26") up to 32" with adaptor*
TILT RANGE	-45° to +45°#
HORIZONTAL SWIVEL	180° (90° both left & right)#
MOUNTING SCREW HOLE PATTERN	VESA: 75x75 and 100x100mm Up to 200x100mm with adaptor*
DISTANCE OF TV FROM WALL	50mm to 372mm
RETRACTED OFFSET	60mm

- * Degree of swivel and tilt may be affected by the size of your TV.
- * If 200x100mm VESA is required, use VLA-2010 adaptor. Available separately.




TILTING TV WALL MOUNTS





VP-T200B



FEATURES

EXTRA LARGE HEAVY-DUTY TILTING TV WALL MOUNT



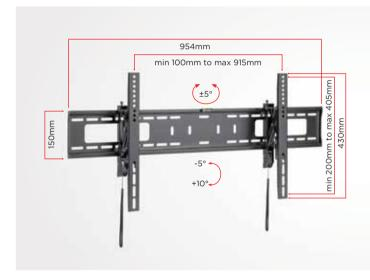


Auto-lock function with release cord

SPECIFICATIONS

COLOUR	Black
WEIGHT CAPACITY	110kg
SCREEN SIZES	152cm (60") to 254cm (100")
MOUNTING SCREW HOLE PATTERN	VESA 200x200, 400x200, 300x300, 400x400, 600x400, 800x400, 800x600, 1000x400, 1000x600 and 1000x800mm.
TILT RANGE	±15° (Tilt range can be affected by larger screen sizes)
DIMENSIONS	832(H) x 1140(W) x 130(D)mm

VP-T155B



FEATURES

TILTING TV WALL MOUNT

The VP-T155B is specially designed to fit any 43-90" flat panel TV weighing up to 75kg. Its automatic click-in spring lock with easy-release cord securely attaches your extra large flat panel TV to the wall.




Auto-lock function

SPECIFICATIONS

COLOUR	Black
WEIGHT CAPACITY	75kg
SCREEN SIZES	109cm(43") to 229cm (90")
MOUNTING SCREW HOLE PATTERN	VESA 200x200, 200x300, 300x200, 200x400, 400x200, 300x300, 300x400, 400x300, 600x200, 400x400, 600x300, 600x400 and 800x400mm.
TILT RANGE	-5° to +10° (Tilt range can be affected by larger screen sizes)
DIMENSIONS	430(H) x 954(W) x 136(D)mm

VP-T150B



FEATURES


UNIVERSAL.

Easily attaches to most 40" to 90" TV screens weighing up to 75kgs using the supplied hardware kit and without the need for special tools.



Anti-Theft

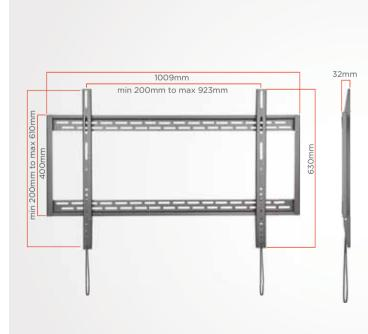
COLOUR	Black
WEIGHT CAPACITY	75kg
SCREEN SIZES	101cm (40") to 228cm (90")
MOUNTING SCREW HOLE PATTERN	VESA 200x200, 300x300, 400x200, 400x400, 600x200 and 800x400mm.
TILT RANGE	-15° to +15° (Tilt range can be affected by larger screen sizes)
DIMENSIONS	510(H) x 904(W) x 78(D)mm





VP-F100B





FEATURES

EXTRA LARGE HEAVY-DUTY FLAT TV WALL MOUNT.

Easily attaches to most 60" to 100" TV screens weighing up to 110kgs. The slim design allows the screen to sit just 32mm from the wall while providing plenty of room to accommodate HDMI, audio, power and other cables that attach to the TV.

STRONG AND ATTRACTIVE.

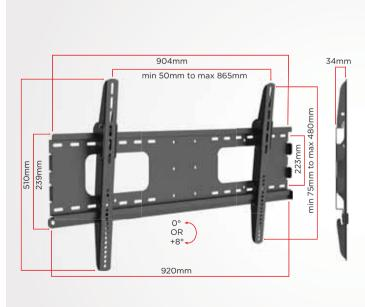
Heavy gauge steel construction is powder coated in an attractive black finish. The stylish and unobtrusive design fits easily into any environment.

COLOUR	Black
WEIGHT CAPACITY	110kg (screen weight)
SCREEN SIZES	152cm (60") to 254cm (100")
MOUNTING SCREW HOLE PATTERN	VESA: 200 x 200, 300 x 300, 400 x 200, 400 x 400, 600 x 400, 800 x 400, 800 x 600, 900 x 600 compliant.
DIMENSIONS	630(H) x 1009(W) x 32(D)mm



VP-F80B





FEATURES

UNIVERSAL.

Easily attaches to most 40" to 90" TV screens weighing up to 75kgs. The slim design allows the screen to sit just 34mm from the wall while providing plenty of room to accommodate Anti-Theft HDMI, audio, power and other cables that attach to the TV.



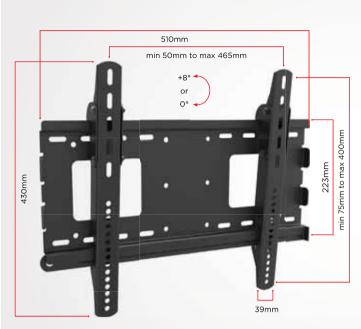
STRONG AND ATTRACTIVE.

Heavy gauge steel construction is powder coated in an attractive black finish. The stylish and unobtrusive design fits easily into any environment.

COLOUR	Black
WEIGHT CAPACITY	75kg
SCREEN SIZES	101cm (40") to 228cm (90")
TILT RANGE	0° or +8° fixed (Tilt range can be affected by larger screen sizes)
MOUNTING SCREW HOLE PATTERN	Up to 865 x 480mm VESA: 800 x 400mm
DISTANCE OF TV FROM WALL	34mm



VM-F70B



FEATURES

UNIVERSAL.





Anti-Theft

STRONG AND ATTRACTIVE.

Heavy gauge steel construction is powder coated in an attractive black finish. The stylish and unobtrusive design fits easily into any environment.

SPECIFICATIONS

COLOUR	Black
WEIGHT CAPACITY	75kg
SCREEN SIZES	81cm (32") to 140cm (55")
TILT RANGE	0° to +8° Fixed
	(Tilt range can be affected by larger screen sizes)
MOUNTING SCREW HOLE PATTERN	VESA: 75x75,100x100,100x150,100x200,
	150x100,150x150,200x100,200x200,
	200x400,300x300,350x350,400x200,
	400x300,400x400mm compliant
DISTANCE OF TV FROM WALL	34mm

VLC-110



FEATURES


Low profile design (15mm).

Fast and simple wall mounting with VESA standard.

SPECIFICATIONS

COLOUR	Black
WEIGHT CAPACITY	30kg
SCREEN SIZES	33cm (13") to 69cm (27")
MOUNTING SCREW	VESA: 50x50, 75x75, 100x100mm
HOLE PATTERN	
DIMENSIONS	120 (H) x 140 (W) x 15 (D)mm

VLC-220



FEATURES

Low profi le design (18mm).


Fast and simple wall mounting with VESA standard.


COLOUR	Black
WEIGHT CAPACITY	35kg
SCREEN SIZES	58cm (23") to 107cm (42")
MOUNTING SCREW	VESA: 50x50, 75x75, 100x100,
HOLE PATTERN	120x180,200x100, 200x200mm
DIMENSIONS	220 (H) x 265 (W) x 18 (D)mm





ESAM-01B

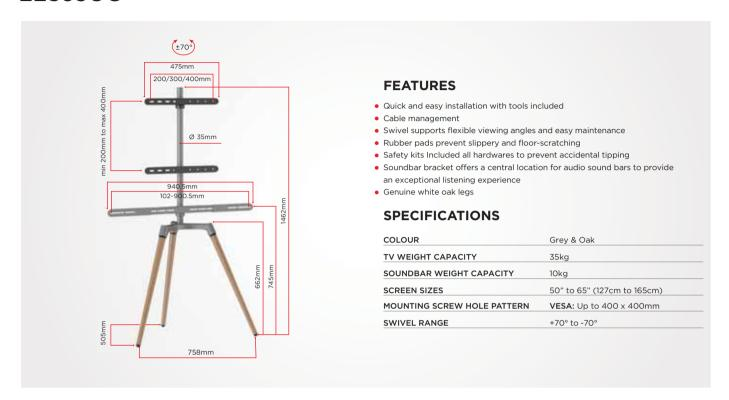




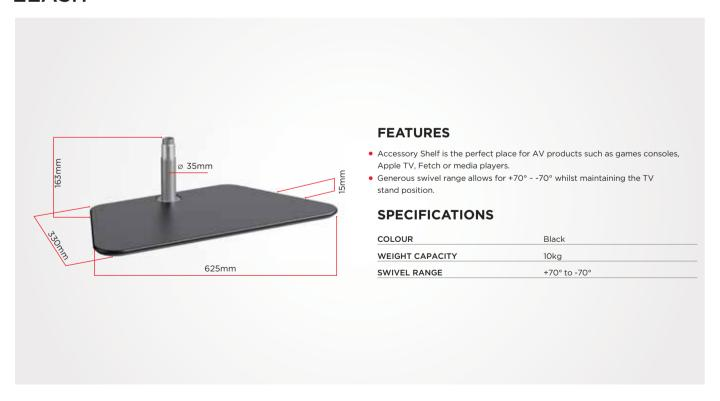




EES65OG



EEASH





VCL-100B

FEATURES

Ceiling Mount for flat Screens with tilt, adjustable length pole and cable management.

Easily attaches to most 10" to 42" (25 to 107cm) flat screens weighing up to 30kgs using the supplied hardware kit and without the need for special tools.

STRONG AND ATTRACTIVE

Heavy gauge steel construction is powder coated in an attractive black finish. The stylish and unobtrusive design fits easily into any environment.

SPECIFICATIONS

COLOUR	Black
WEIGHT CAPACITY	30kg
SCREEN SIZES	25cm (10") to 107cm (42")
MOUNTING SCREW HOLE PATTERN	VESA: 75x75, 100x100, 200x100 and 200x200mm
HEIGHT ADJUSTMENT	Minimum 608mm to Maximum 858mm in 50mm increments.
TILT RANGE	±20°
SWIVEL RANGE	180°
CEILING PLATE DIAMETER	150mm
CEILING PLATE COVER DIAMETER	160mm

VPM-300W

FEATURES

- Integrated ball joint allows 360° rotation, ±20° tilt and ±20° swivel for perfect positioning
- Cable management channel conceals cabling for neat and tidy installation
- Weight Capacity up to 30kg suits a wide range of projectors
- Height adjustable from 520mm to 600mm
- Adapter mounting range from 180mm to 400mm
- Ceiling adapter angle adjustment suits flat or inclined ceilings

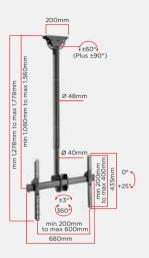
SPECIFICATIONS

COLOUR	White
WEIGHT CAPACITY	30kg
MOUNTING RANGE	180mm to 400mm
ROTATION	360° Fixed
TILT RANGE	-20° to +20°
ROLL	-20° to +20°

VCL-600B

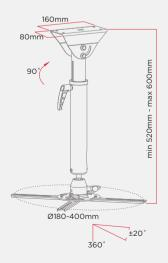
FEATURES

- Telescopic height adjustment in 50mm increments for optimal viewing height
- Ceiling Plate can be adjusted up to 90° for use with Flat or Inclined Ceilings
- Tilt and Swivel function provides maximum visibility
- Level adjust provides perfect positioning
- Cable management channel conceals cabling for neat and tidy installation



COLOUR	Black
WEIGHT CAPACITY	50kg
SCREEN SIZES	94cm (37") to 216cm (85")
MOUNTING SCREW HOLE PATTERN	VESA: 200x200, 300x200, 300x300, 400x200, 400x400 and 600x400mm
TILT RANGE	0° to +25° Fixed (Tilt range can be affected by larger screen sizes)
SWIVEL RANGE	Up to 180°
LEVEL ADJUST	-3° to +3°







VTS-U60B

FEATURES


SWIVEL YOUR TV.

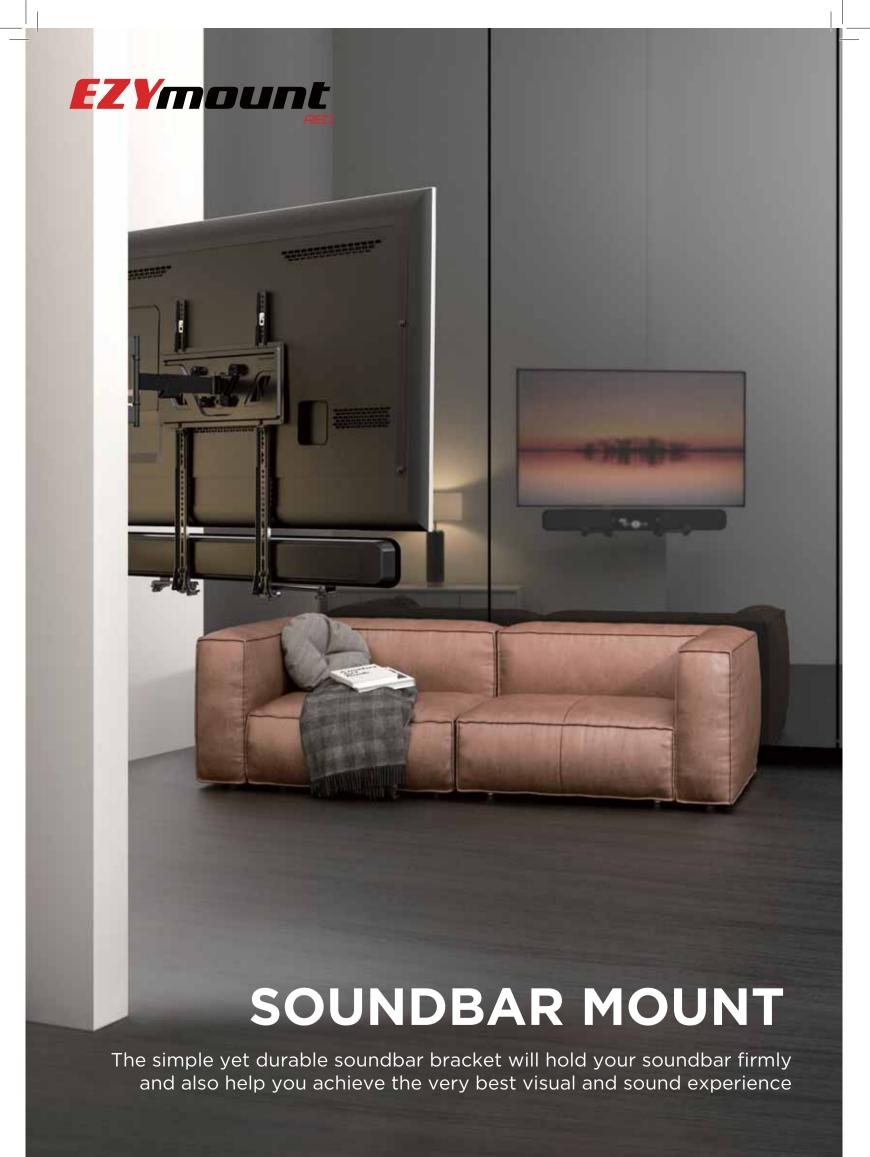
Ensure the perfect viewing position with up to 35° left or right swivel of your TV. Get more out of your television by angling it to face where you need it to.



COLOUR	Black
WEIGHT CAPACITY	40kg
SCREEN SIZES	94cm (37") to 178cm (70")
SWIVEL RANGE	±35°
MOUNTING SCREW	VESA: 200 x 200, 300 x 200,
HOLE PATTERN	300 x 300, 400 x 200, 400 x 300,
	400 x 400, 600 x 400mm compliant







VSB-100B



FEATURES

The Ezymount VSB-100 universal soundbar mount gives you the ability to attach a soundbar directly onto a flat panel TV (above or below) instead of mounting it to the wall.

The advantage of mounting a soundbar directly onto a flat panel TV is, no matter what angle the TV is viewed, the soundbar will be set at the same angle, helping you achieve the very best visual and sound experience. The soundbar mounts are attached using the mounting holes on the back of the TV, giving you the option to mount the soundbar either above or below the TV. The mount can also be attached when a TV is freestanding on an entertainment unit or affixed to a wall using a tilt, turn or flat TV wall mount.

SPECIFICATIONS

COLOUR	Black
WEIGHT CAPACITY	15kg
MOUNTING SCREW HOLE PATTERN	VESA: 200x100, 200x200, 300x300, 400x200, 400x400 and 600x400mm
DIMENSIONS	420 (H) x 138 (W)mm

ESB15B



FEATURES

The ESB15B soundbar bracket is designed to work with all the leading brands including Sonos®, Bose®, JBL®, LG®, Samsung® and more. Soundbars should be mounted as close to the TV as possible and always face the same direction as the TV. The ESB15B is the ideal solution, allowing for mounting above or below your TV, a huge 15kg max weight capacity and universal compatibility with all brands of TV mounts.

Black	
15kg	
Soundbar (Width: 508 to 1143mm)	
40 to 182mm	
77 to 215mm	
	15kg Soundbar (Width: 508 to 1143mm) 40 to 182mm



Accessories

VLA-4020B



Adaptor Plate - 400 x 200mm

- Screen size 23 42" (58 -107cm)
- Weight capacity 30kg
- Mounting screw hole pattern (VESA) up to 400x200mm
- Convert smaller TV mounting plates (VESA) from 75x75mm
 to fit TVs with larger VESA patterns 200x200, 300x200, 400x200
- Colour: Black

VLA-2010B



Adaptor Plate - 200 x 100mm

- Screen size 23 43" (58 -109cm)
- Weight capacity 15kg
- Mounting screw hole pattern (VESA) converts 100x100mm to 200x100mm (75x75mm VESA required for attachment)
- Colour: Black



Cable Sox – Flexible Polyester Cable Management Sleeve





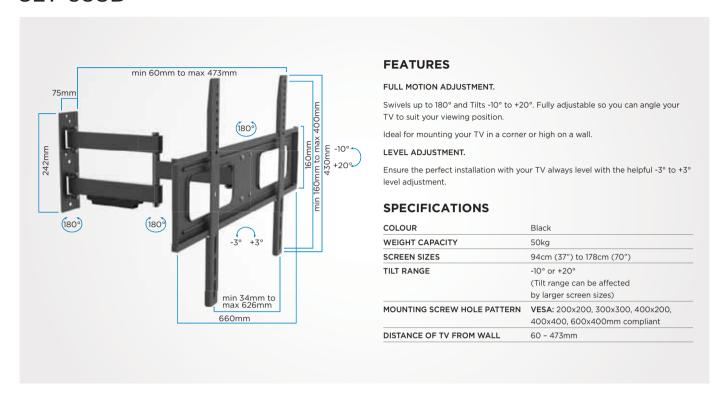


	VCS2050B/W	VCS20100B/W	VCS32100B
Length (L)	50m	100m	100m
Expandable Range I-O	~18-35mm	~18-35mm	~20-50mm
Flat width W	25±2mm	25±2mm	32±2mm
Material	Polyester	Polyester	Polyester
Working Temp.	-50 / +150°C	-50 / +150°C	-50 / +150°C
Flammability	VW-1	VW-1	VW-1
Colour	Black or White	Black or White	Black
	VCS4050B	VCS40100B/W	VCS55100B
Length (L)	50m	100m	100m
Expandable Range I-O	~30-55mm	~30-55mm	~43-95mm
Flat width W	38±2mm	38±2mm	60±2mm
Material	Polyester	Polyester	Polyester
Working Temp.	-50 / +150 °C	-50 / +150°C	-50 / +150°C
Flammability			
Fidififiability	VW-1	VW-1	VW-1

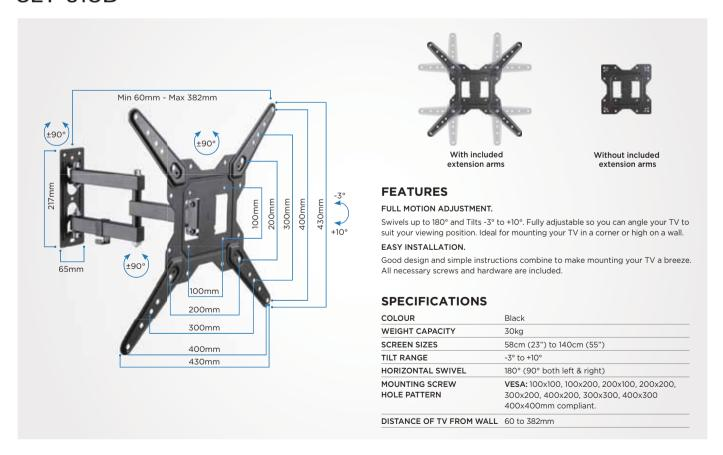




SLT-360B




SLT-310B





TILTING TV WALL MOUNTS

View your flat TV without straining your neck with the Ezymount Blue range.





SLT-910B



FEATURES

0° TO 10° TILTING.

Angle your TV to suit your viewing position. Ideal if the TV is mounted high on a wall. You can also reduce screen reflections from windows and lights etc.

SPECIFICATIONS

COLOUR	Black
WEIGHT CAPACITY	70kg
SCREEN SIZES	94cm (37") to 203cm (80")
TILT RANGE	0° to +10° (Tilt range can be affected by larger screen sizes)
MOUNTING SCREW HOLE PATTERN	VESA: Up to 800 x 400mm
DISTANCE OF TV FROM WALL	46mm

SLT-510B




FEATURES

0° TO 10° TILTING.

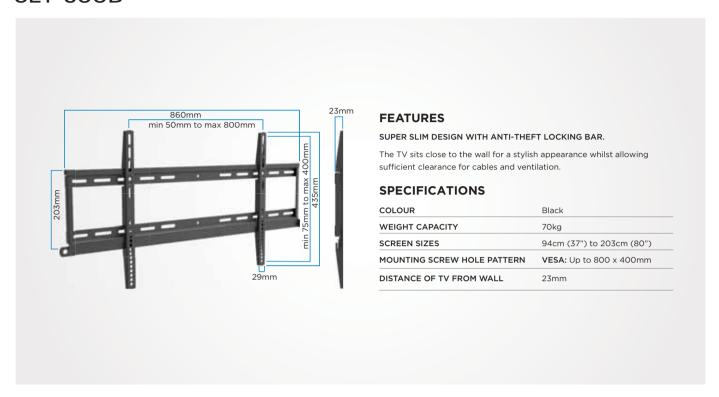
Angle your TV to suit your viewing position. Ideal if the TV is mounted high on a wall. You can also reduce screen reflections from windows and lights etc.

COLOUR	Black
WEIGHT CAPACITY	70kg
SCREEN SIZES	81cm (32") to 140cm (55")
TILT RANGE	0° to +10° (Tilt range can be affected by larger screen sizes)
MOUNTING SCREW HOLE PATTERN	Up to 445 x 400mm VESA: Up to 400 x 400mm
DISTANCE OF TV FROM WALL	46mm

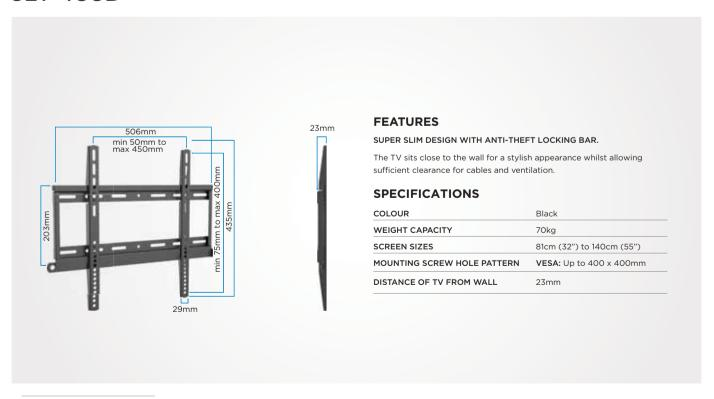




SLT-800B




SLT-400B







EDS-V2G



Item No.	EDS-V2G
Dimensions	298x298x1266mm
Material	Aluminium, Steel, Plastic
Colours:	Grev



ED9A



A solution for every space











Proudly Distributed in Australia by



4/30 Prohasky Street Port Melbourne, Victoria 3207 Australia

Phone: 1800 636 026 E-mail: sales@canohm.com.au ABN 57 004 817 949









